


# WORKING PAPER SERIES

NO 1064 / JUNE 2009















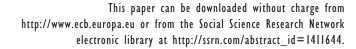
NO 1064 / JUNE 2009


# DOES IT PAY TO HAVE THE EURO? ITALY'S POLITICS AND FINANCIAL MARKETS UNDER THE LIRA AND THE EURO¹

by Marcel Fratzscher and Livio Stracca<sup>2</sup>











#### © European Central Bank, 2009

#### Address

Kaiserstrasse 29 60311 Frankfurt am Main, Germany

#### Postal address

Postfach 16 03 19 60066 Frankfurt am Main, Germany

#### Telephone

+49 69 1344 0

#### Website

http://www.ecb.europa.eu

#### Fax

+49 69 1344 6000

 $All\ rights\ reserved.$ 

Any reproduction, publication and reprint in the form of a different publication, whether printed or produced electronically, in whole or in part, is permitted only with the explicit written authorisation of the ECB or the author(s).

The views expressed in this paper do not necessarily reflect those of the European Central Bank.

The statement of purpose for the ECB Working Paper Series is available from the ECB website, http://www.ecb.europa.eu/pub/scientific/wps/date/html/index.en.html

ISSN 1725-2806 (online)

# **CONTENTS**

Αł	strac	et	4
No	n-te	chnical summary	5
1	Intr	oduction	7
2	Poli	tical news in Italy: 1973-2007	П
3	Emj	pirical methodology	12
	3.1	Classification of political and other events	12
	3.2	Empirical model	13
4	Res	ults	15
	4.1	Benchmark results	15
	4.2	The rollercoaster of Italy's political cycle	16
	4.3	Has the euro changed anything?	18
	4.4	Robustness and caveats	20
5	Con	aclusions	22
Re	ferer	nces	23
Та	bles	and figures	27
Eu	rope	an Central Bank Working Paper Series	39

#### **Abstract**

There is a broad consensus that the quality of the political system and its institutions are fundamental for a country's prosperity. The paper focuses on political events in Italy over the past 35 years and asks whether the adoption of the euro in 1999 has helped insulate Italy's financial markets from the adverse consequences of its traditionally unstable political system. We find that important political events have exerted a statistically and economically significant effect on Italy's financial markets throughout the 1970s, 1980s and 1990s. The introduction of the euro appears to have indeed played a major role in insulating financial markets from such adverse shocks. The findings of the paper there-fore suggest another important economic dimension and channel through which Italy may have been affected by EMU. Our analysis could also be potentially interesting for other countries with weak institutions considering adopting a currency based on stronger institutions.

Keywords: Euro, Italy, political economy, exchange rates, asset prices, financial markets, shocks.

JEL Classification: F31, F33, G14.

# Non-technical summary

Ten years after its creation, the economic benefits and costs of the euro for its member states has been analysed and emphasised extensively in the literature and in the public debate. A question that remains open is whether the loss of policy autonomy brought about by EMU is, on balance, a net gain or a net cost for individual countries.

One contribution of this paper is to emphasise that economic policy making is ultimately in the hand of elected politicians, and the effectiveness and quality of the political system has a major impact on it. Building on this intuition, the present paper argues that domestic economic policy making not only responds (hopefully in an optimal manner) to idiosyncratic shocks, but is also itself subject to a number of shocks and instability of political nature. Therefore, removing a degree of policy autonomy also implies reducing the impact of such shocks on domestic economic policy (and therefore economic outcomes).

To shed light on this channel, we conduct an empirical exercise on data from Italy, a euro area country with an inherently weak and unstable political system. "Revolving door" governments (more than 60 in the postwar period), political instability, scandal, and corruption have characterized Italian politics, although the country has nevertheless managed to sustain a strong economy and reach high living standards.

There is significant evidence in the literature pointing to a significant negative effect of political instability on economic growth. Some prominent Italian policy-makers have also argued that the euro is an effective "shield" against financial turbulence and geopolitical risks. In this paper, we focus on the question whether the euro is indeed an effective shield against Italy's own political instability, in the sense that it helps insulate financial markets from adverse shocks that have a political origin from within Italy.

We analyse the effect of political developments and events on Italy's financial markets, following an event study approach. We focus on financial markets (interest rates, equity markets and the exchange rate) because asset prices are the most accurate available measure of expectations about future economic prospects. A significant innovation of this paper is to consider a broad set of events that may capture the notion of political instability, as we construct a novel database of a broad and comprehensive set of important political and other events that have shaped Italy over the past four decades, spanning the period 1973-2007. Events covered include political elections, the establishment of new governments, resignations, politically-related suicides, important referenda, and politically-motivated terrorist attacks.

We also include a number of other important events, such as major natural catastrophes, accidents, and military confrontations. Importantly, many of the events we consider are purely exogenous to economic developments, which solves to some extent the possible reverse causality problem that political events may in part reflect economic developments.

The main results of our study are two:

- (i) Political events in Italy have traditionally exerted a statistically significant and economically meaningful impact on Italy's financial markets: they have tended to substantially raise short-term interest rates, lower equity returns and depreciate the effective exchange rate of the lira. These effects also tended to have a lasting effect on markets.
- (ii) Italy's adoption of the euro in 1999 appears to have insulated financial markets almost entirely from the adverse consequences of political shocks. Although it is hard to date this structural break precisely, it seems to have occurred in close proximity to the introduction of the euro in 1999.

These results are robust to various sensitivity tests and extensions, such as when including macroeconomic controls or removing outliers from the sample.

Our findings suggest that the reduction in policy autonomy which Italy has experienced from the late 1990s onwards (in monetary policy by relinquishing responsibility to the European Central Bank, in fiscal policy through the limits imposed by the Stability and Growth Pact) have indeed played an important role in insulating financial markets from political events in Italy. At the same time, it should also be emphasised that the insulating role of the euro and / or the Stability and Growth Pact may entail not only benefits but also costs, especially in terms of a reduced responsiveness of asset prices to domestic events, which may reduce the disciplining role of financial markets to some extent.

The results for our analysis of Italy could be interesting for other countries, especially politically unstable ones, who have adopted or are considering costs and benefits of adopting a common currency or the currency of a more politically stable country (such as, say, Latin American countries for the US dollar, or Eastern European countries for the euro).

"On Friday Roberto Maroni, the Italian welfare minister, said that [the euro] had proved incapable of dealing with the problems of slow growth and high unemployment. "Isn't it perhaps better to return, temporarily at least, to a system of a dual circulation of currencies (the euro and the lira)?" he said in an interview in La Repubblica, the Italian newspaper. "In Europe there is a virtuous example and it's Britain, which is growing and developing, maintaining its own currency."" The Sunday Times, 5 June 2005.

"(...) the Italian economy, like the leaning tower of Pisa, should have toppled over long ago. The country has a huge budget deficit, high tax rates, tightly regulated labour markets and a notoriously unstable political system." The Economist, The flawed Reinassance. A survey of the Italian Economy, February 1988.

# 1 Introduction

The euro has just celebrated its  $10^{th}$  birthday. The economic benefits of the euro for its member states has been analysed and emphasised extensively, in particular the resulting increase in policy credibility, lower interest rates, more stable financial markets and ultimately higher and more robust economic performance of the economies. Yet there have also been critical voices about whether the overall benefits from the euro outweigh its costs, which some link to the elimination or at least significant curtailment of domestic policy autonomy in areas such as monetary policy, fiscal policy (through the establishment of the Stability and Growth Pact) and exchange rate policy. The question is therefore whether the loss of policy autonomy is, on balance, a net gain or a net cost for individual countries.

Economic policy making is ultimately in the hand of elected politicians, and the effectiveness and quality of the political system has a major impact on it. Building on this intuition, the present paper departs from the earlier literature and focuses on key political economy aspects of the euro adoption, which have not been dealt with in previous work on the costs and benefits of the euro. The basic idea is that domestic economic policy making not only responds (hopefully in an optimal manner) to idiosyncratic shocks, but is also itself subject to a number of shocks and instability of political nature. Therefore, removing a degree of policy autonomy also implies reducing the impact of such shocks on domestic economic policy (and therefore economic outcomes).

To shed light on this channel, we conduct an empirical exercise on data from Italy, a euro area country with an inherently weak and unstable political system. "Revolv-

<sup>&</sup>lt;sup>1</sup>See, among others, Rose (2000), Baldwin (2006), Engel and Rogers (2004), Giannone and Reichlin (2006), Issing (2005), Lane (2006), Trichet (2005). See Mongelli (2005), ECB (2008) and European Commission (2008) for an overview of the issues.

ing door" governments (more than 60 in the postwar period)<sup>2</sup>, political instability, scandal, and corruption have characterized Italian politics, although the country has nevertheless managed to sustain a strong economy and reach high living standards. In the most recent decade, political stability defined in terms of government duration appears to have improved, but this is seen by many observers as illusory since governments are based on fractious coalitions of several political parties that can paralyse government action.<sup>3</sup>

There is significant evidence in the literature pointing to a significant negative effect of political instability on economic growth (e.g. Alesina et al 1996). Some prominent Italian policy-makers have argued that the euro is an effective "shield" against financial turbulence and geopolitical risks (e.g. Draghi, 2007).

In this paper we focus on the question whether the euro is indeed an effective shield against Italy's own political instability, in the sense that it helps insulate financial markets from adverse shocks that have a political origin from within Italy. We analyse the effect of political developments and events on Italy's financial markets, following an event study approach in the spirit of Brown and Warner (1985). We focus on financial markets (interest rates, equity markets and the exchange rate) because asset prices are the most accurate available measure of expectations about future economic prospects. A significant innovation of this paper is to consider a broad set of events that may capture the notion of political instability, as we construct a novel database of a broad and comprehensive set of important political and other events that have shaped Italy over the past four decades, spanning the period 1973-2007. Events covered include political elections, the establishment of new governments, resignations, politically-related suicides, important referenda and politically-motivated terrorist attacks. We also include a number of other important events, such as major natural catastrophes, accidents, and military confrontations. We are able to determine the precise day when these events occurred and were reported in the media so that we are able to identify cleanly their financial market impact. Many of the events we consider are purely exogenous to economic developments, which solves to some extent the endogeneity problem that political events may in part reflect economic developments. We emphasise that the results for our analysis of Italy could be interesting for other countries, especially politically unstable ones, who have adopted or

<sup>&</sup>lt;sup>2</sup>Immediately after writing the first version of this paper, the Italian government collapsed due to a no confidence vote in the Senate and new elections were held in April 2008. Our sample period, however, ends in 2007.

<sup>&</sup>lt;sup>3</sup>For a book length analysis on the fundamental reasons and consequences of Italian political instability see Ginsborg (2003). The lack of political stability has been reflected in a traditionally inefficient public sector. For example, according to Afonso, Schuknecht and Tanzi (2003), Italy scores well below the EU and euro area average on public sector performance indicators. Perhaps most tellingly, still in 2006 Italy had a very low score in the Political Stability index, the lowest in the OECD after Poland, Turkey and Mexico.

<sup>&</sup>lt;sup>4</sup>Typically, in the literature political stability is measured by either the propensity to observe government changes (executive instability) or by measuring phenomena of social unrest (e.g. Alesina and Perotti 1996).

are considering costs and benefits of adopting a common currency or the currency of a more politically stable country (such as, say, Latin American countries for the US dollar, or Eastern European countries for the euro).

Two main results stand out from the empirical analysis. First, political events in Italy have traditionally exerted a statistically significant and economically meaningful impact on Italy's financial markets: they have tended to substantially raise short-term interest rates, lower equity returns and depreciate the effective exchange rate of the lira. These effects also tended to have a lasting effect on markets. We identify what we dub the "rollercoaster" behaviour of Italian financial markets around the frequent collapses and formations of governments. We find that during the weeks around government collapses short-term interest rates, on average, rose by close to 40 basis points (b.p.), Italian equity markets fell by 5% and the lira depreciated. The formation of new governments then subsequently tended to have the opposite effect, but inducing only a partial reversal of those adverse effects by lowering interest rates and raising equity returns. Moreover, we find that Italian political turmoil has not only adversely influenced the level of asset prices, but has also raised significantly financial market volatility and uncertainty, specifically in periods following the collapse of governments when the country was without a formal government in place which in some cases lasted up to four months.

As the second main finding, Italy's adoption of the euro in 1999 appears to have insulated financial markets almost entirely from the adverse consequences of political shocks. Although it is hard to date this structural break precisely, it seems to have occurred in close proximity to the introduction of the euro in 1999. Moreover, before 1999 there appears to have been little difference in financial market responses related to Italy's participation in the European exchange rate mechanism (ERM), or lack thereof. These results are robust to various sensitivity tests and extensions, such as when including macroeconomic controls or removing outliers from the sample.

Overall, therefore, the findings of the paper suggest that the reduction in policy autonomy which Italy has experienced from the late 1990s onwards (in monetary policy by relinquishing responsibility to the European Central Bank, in fiscal policy through the limits imposed by the Stability and Growth Pact) have indeed played an important role in insulating financial markets from political events in Italy. They also suggest that the conclusions reached for Italy can plausibly be extended to other countries, especially those with a traditionally weak and unstable political system. It should be emphasised that our results allow two possible interpretations, which on the basis of the analysis of this paper we are not able to discriminate between. First, the reduced sensitivity of Italy's asset prices to domestic political shocks could have been due to the fact that, by adopting the euro, Italy has been able to import good institutions (such as the Stability and Growth Pact and a stability oriented monetary policy framework) that was not able to build before the introduction of the euro. If this is the predominant explanation, then it could be argued that a country could achieve the same results by reforming its domestic institutions, for

example by imposing fiscal limits similar to the Stability and Growth Pact. Second, our results could be explained by the fact that Italy, by the simple fact of adopting an international currency which is expression of a much larger economy, has been able to share risks and therefore reduce the fall-out of its own political instability; in a catchword, a bigger ship rocks less when the sea is wavy.

We make the educated guess that both factors contribute to explaining our results. Fratzscher and Stracca (2009) analyse the sensitivity, albeit of stock prices only, to political shocks in a panel of 30 countries and report that EMU has had a dampening impact on the stock market reaction to political events. They also find that the reduced sensitivity to domestic political shocks identified around the time of the introduction of the euro affects both the so-called "euro area core" and, to an even greater degree, the so-called "euro area periphery" countries.<sup>5</sup> The former ought to have already had good institutions before the euro and therefore only the risk pooling dimension should be relevant for them. For the latter group, the introduction of the common currency should have represented both a pooling of risks, as for the core countries, but also an improvement in economic policy institutions.

It should be added that the insulating role of the euro and / or the Stability and Growth Pact may entail not only benefits but also costs, especially in terms of a reduced responsiveness of asset prices to domestic events, which may reduce the disciplining role of financial markets to some extent, as we will discuss in more detail in the conclusions.

The paper is related to two strands of the literature. One strand links political economy factors to financial market outcomes. Our results confirm previous empirical findings identifying a nexus between political news and asset price movements, for example in currency markets (see, e.g., Freeman, Hays and Stix, 2000). Several of these papers focus on the effect of elections and the political cycle on exchange rates (Bachman, 1992; Blomberg and Hess, 1997; Lobo and Tufte, 1998; Siokis and Kapopoulos, 2003) as well as the two-way nexus between exchange rate movements and government popularity (Bernhard and Leblang 2006). There is also a more limited literature on the impact on exchange rates of violent acts such as terrorism and war (Eldor and Melnick, 2004; Rigobon and Sack, 2005; Guidolin and La Ferrara, 2005).

The second strand is the extensive work that has been undertaken on identifying and measuring the costs and benefits from joining a monetary union.<sup>7</sup> However, the

<sup>&</sup>lt;sup>5</sup>See in particular Figure 4 in Fratzscher and Stracca (2009).

<sup>&</sup>lt;sup>6</sup>Moreover, Kugler and Weder (2005) analyse the role of unexpected world geo-political events on the the Swiss franc. Other papers focus on the effect of this type of events on stock markets, see e.g. Chen and Siems (2004) and Zussman and Zussman (2006). Fornari et al. (2002) analyse the impact of some political news on the exchange rate of the lira and the Italian long-term interest rate over the 1994-1996 period.

<sup>&</sup>lt;sup>7</sup>For the pre-EMU literature see among others Giavazzi and Torres (1993) and Frankel and Rose (1997). See, in particular, Feldstein (1997) for a pessimistic assessment of the common currency. Among post-EMU contributions see Artis (2003) and Eichengreen and Frieden (2001).

present paper is fundamentally different from both strands of the literature in that it concentrates on the question whether joining a monetary union helps a member of this monetary union which has a comparably weak and unstable political system insulate its economy from the adverse consequences of its domestic political instability. Unlike Fratzscher and Stracca (2009), in this paper we look more closely at Italy, which is a particularly interesting country in view of its traditionally unstable politics, by looking at a much longer sample period starting from the 1970s and analysing not only equity but also interest rate and exchange rate data. Ehrmann et al. (2007) document a convergence in the bond market reaction to economic news within the euro area; in this paper, we look at political news and again look at different financial markets. Nonetheless, the results obtained in this paper are largely consistent with those in Fratzscher and Stracca (2009) and Ehrmann et al. (2007).

The paper is organised as follows. In Section 2 we introduce our novel database and describe the political and other shocks that we consider in our analysis. Section 3 discusses identification and the empirical methodology of the paper. The presentation of the empirical findings and various robustness and sensitivity tests follows in Section 4. Section 5 concludes.

# 2 Political news in Italy: 1973-2007

We collect a series of events whose common thread is to represent unexpected shocks which increased (on a temporarily or lasting basis) political tension and instability in Italy. Some of them are intimately linked to the long-standing weakness of the political system in Italy; in other words, their nature and impact might have been different in a country with a more stable and solid political system. We focus strictly on Italian events and therefore we do not include international political news such as, say, the fall of the Berlin Wall or 9/11.8

We divide the "political news" into six categories: (i) the elections of the national and European Parliaments; (ii) news affecting the formation and dissolution of national governments<sup>9</sup>; (iii) terrorist attacks and killings with a political connotation or ramifications; (iv) natural catastrophes and accidents; (v) national political consultations (referenda); (vi) other events. Tables 1 to 6 show the events collected under these six categories. The inclusion of natural catastrophes and accidents is not obvious since these are events with both economic and political ramifications, and in many of them the first dimension is likely to be more important. We decided to add data on this category mainly as a robustness check, since these events have two

<sup>&</sup>lt;sup>8</sup>For this reason, we also exclude the assassination attempt on the Pope in 1981, even though it certainly was influential in Italian politics.

<sup>&</sup>lt;sup>9</sup>Note that we are not able to distinguish cases in which a government collapse was expected or not. Theoretically, one would expect that an unexpected government collapse has a larger impact on financial variables than an expected one; our estimates, therefore, should be seen as a *lower bound* for the effect of a genuine unexpected collapse of the government coalition.

desirable properties: first, they are generally truly unexpected; second, unlike events in all other categories they are largely independent of the institutional and political regime.

It should be emphasised that data for the first two categories are meant to be exhaustive, while the data on the subsequent four categories are a selection which contains an unavoidable degree of subjectivity. Moreover, the actual importance of the events obviously varies over time and across events. The best way to interpret this selection is to view it as a random pick of events with a potential political significance; as long as the choice of the events is not systematically related to the explanatory variables whose impact we set out to study.

# 3 Empirical methodology

In this section, we describe the construction of the political event database (section 3.1) and the empirical methodology (section 3.2) for our analysis.

# 3.1 Classification of political and other events

Concerning the construction of the event dummies for the political and other news described in Section 2, we build a composite dummy  $D_t$  which takes value of 1 on any day when an event took place, and zero otherwise. As several of the individual types of events comprise relatively few observations, it may be difficult to extract any meaningful, statistical evidence about their effect on financial markets. One approach for reducing this small-sample problem is to group different types of events into larger categories. To do this, it is important to formulate hypotheses of how one would expect these various events to influence financial markets. More specifically, we group these seven types of events into three categories.

The first category is political events which we would expect to have a negative effect on markets (or what we will below refer to as "political events - negative"). This category comprises government collapses and other adverse political events - such as the resignation of the head of state, politically linked suicides or military confrontations. The second category captures political events for which it is ambiguous whether they should a priori have a positive or a negative effect on markets and the economy. This includes the formation of a new government, referenda and elections. Whether such events are positive or negative in terms of their market impact depends on a number of factors, which are hard to predetermine. We will therefore refer to this category as "political events - ambiguous". Finally, the third category captures other events "external" to the direct political sphere and influence of the Italian state ("external events"), such as terrorist attacks and natural catastrophes.

A crucial point, and one that is illustrated in this discussion, is that events should have an impact on financial markets only to the extent that either they come unexpected for market participants or they change the degree of market uncertainty. For instance, the formation of a government could be "good" news and be reflected in a positive market reaction if investors believe that such a formation will improve the economic outlook or reduce uncertainty. But it may equally have a negative market effect if markets are sceptical, or had expected a more favourable political constellation. This point is important to keep in mind throughout the paper as it is essential for grasping why markets may react to certain events but not to others. The point is also important for understanding the classification of the seven event types into three categories. The argument applies fully to the second category of what we label "ambiguous political events", which comprises the formation of new governments, referenda and elections. The timing of elections and referenda are well known in advance, markets form expectations about their outcome and hence the effect on asset prices crucially depends on how the outcome differs from those expectations. However, the argument applies much less to the first and third categories. Terrorist attacks and natural catastrophes are highly unpredictable, and even collapses of governments may not or at least not be fully anticipated by financial markets.

Hence our theoretical priors for the first and third categories is that they affect markets adversely, i.e. lead to a depreciation of the lira, a decline in the stock market and a rise in short-term interest rates, while our prior for the second category is that such events should have no systematic effect on financial markets - though of course individual events in this category may have an impact. In total, we have 131 events in our dataset; 39 in the first category, 52 in the second and 39 in the third.

# 3.2 Empirical model

Turning to the empirical model, we are interested in whether and how Italian events  $D_{kt}$  affect Italian asset returns  $r_t$  and estimate

$$r_t = \mu + \alpha r_{t-1} + \sum \beta_k D_{kt} + \sum \gamma_j z_{jt} + \varepsilon_t \tag{1}$$

with  $z_{jt}$  a vector of controls, which includes day-of-the-week effects and also other type of shocks and news such as Italian macroeconomic announcements. We focus on daily returns for three asset prices: the effective exchange rate, short-term interest rates and stock returns.<sup>11</sup> Our prior is  $\beta_k > 0$  for interest rates and  $\beta_k < 0$  for stock returns and the exchange rate, i.e. adverse shocks should raise short-term interest rates, lower stock returns and depreciate the lira. The vector of controls also includes the corresponding external asset price, i.e. the short-term interest rates in

<sup>&</sup>lt;sup>10</sup>We have tried to control for expectations for elections by distinguishing the outcome of the elections from prior expectations derived from opinion polls. However, the empirical results below change little when using this unexpected component.

<sup>&</sup>lt;sup>11</sup>We do not include bond yields in our analysis; partly due to the difficulty of how to interpret the response of long-term yields to shocks - which may either reflect a change in inflation expectations or in expectations about the economic outlook or in monetary policy - and partly due to the lack of a sufficiently long time series for the analysis.

German/euro area for the model for Italian interest rates; and world equity returns for the model of Italian equity returns. We decided to include these controls so as to ensure that our estimates for the effect of Italian events do not partly capture contemporaneous shocks elsewhere.

Daily asset returns exhibit heteroskedasticity, i.e.  $\varepsilon_t = N(0, \sigma_t^2)$ , and also skewness and kurtosis which need to be accounted for. Moreover, the events may not only affect the first moment of asset prices but also influence their conditional volatility. This conditional volatility is modelled in an ARCH framework, more precisely an exponential GARCH (EGARCH) specification following Nelson (1991). We will turn to discussing these volatility results in the robustness section 4.4.

For the construction of the empirical specification, it is important to take into account Italy's involvement and commitments in the exchange rate mechanism (ERM) of the European Monetary System (EMS). Table 7 provides a history of Italy's exchange rate policy since the breakdown of the Bretton Woods system in the early 1970s, leading up to the adoption of the euro in January 1999. The table underlines that Italy underwent a number of changes in its exchange rate regime; most notably, it joined the EMS in March 1979, moved to a soft peg in February 1987 (and a narrower peg of  $\pm$ 0.25% bands around its central parity in February 1990), then was forced to exit the ERM in September 1992, before rejoining it at wider bands in November 1996.

These changes in Italy's exchange rate regime are important because they are likely to influence how various asset prices have reacted to shocks. In particular, under a pegged exchange rate regime, the exchange rate of the lira has little room to respond to shocks, and instead short-term interest rates may have to adjust relatively more in order to maintain the peg. This has been formalised in a standard UIP setting and target zone models (e.g. Bertola and Caballero 1992). In section 4.2, we will investigate how financial market responses change depending on the exchange rate regime, and relatively to the period since Italy adopted the euro.

Moreover, another related issue is whether to analyse the response to shocks by the lira bilateral rate against the Deutsche Mark (DM) - the EMS anchor currency - or in effective terms. We decided to use the nominal effective exchange rate (NEER) of the lira for two reasons. First, the overarching question of our analysis is whether Italy's adoption of the euro has made Italy's financial conditions and asset prices more immune to adverse political and other shocks emanating from within Italy. This means that we are not only interested in the bilateral lira exchange rate vis-a-vis the DM, but more generally in changes to Italy's terms of trade against all countries. Second, using the NEER enables us to take into account that Italian events may move not just the lira within the ERM, but could in some instances may move all currencies with the ERM against outside currencies such as the US dollar. 13

<sup>&</sup>lt;sup>12</sup>Note that since we are using data at the daily frequency it makes sense to use nominal, rather than real exchange rates.

<sup>&</sup>lt;sup>13</sup>However, note that all of the analysis presented below has also been conducted for the bilateral

As to the financial market data, given the daily frequency of our news events, our empirical analysis is conducted using daily financial market data. The sources of the data are the BIS for the effective exchange rate and Datastream for interest rates and stock returns. Interest rates are 12-month interbank rates, and equity indices are Datastream market indices. Short-term interest rate data is available only since 1 September 1977, thus shortening the sample for this series somewhat. Quotes for all are European closing quotes. This raises the difficulty that events sometimes occur or are reported only in the evening after the closing of financial markets. Others, such as elections, usually take place on a weekend. In those cases where we could verify that events took place in the evening or on weekends, they are included in the empirical analysis on the subsequent business day. Figure 1 reports the data used in the empirical analysis.

# 4 Results

Our main interest is to understand how Italy's political and other events have affected Italy's exchange rate and other asset prices throughout the decades; and in particular, whether there has been a change and structural break with the introduction of the euro. This section starts by presenting the benchmark results (section 4.1) before discussing dynamic effects (section 4.2), the results for the importance of the introduction of the euro (section 4.3) and concluding with various robustness tests (section 4.4).

#### 4.1 Benchmark results

Do Italian political and other important events have a marked impact on financial markets? Table 8 provides the estimates for the composite dummy  $D_t$  and thee subcategories and Table 9 for the individual types of events.<sup>14</sup> For all events, Table 8 indicates that overall Italian political events have exerted a statistically and economically meaningful effect on Italy's financial markets. On average, a political event has raises Italy's short-term interest rates by 4.2 basis points, lowered Italian equity returns by 0.31% and led to an effective depreciation of the lira by 0.09%.

Table 8 and Table 9 confirm our theoretical priors formulated above in that it is collapses of governments and other political shocks ("political events - negative") and "external events" such as natural catastrophes and terrorist attacks that have exerted a substantial influence on Italian markets. Each event in these categories raised Italian short-term interest rates by about 8 to 9 basis points, lowered equity returns by 0.4-0.9% and depreciated the lira by 0.10-0.25%. By contrast, elections

lira-DM exchange rate. These results are available upon request.

<sup>&</sup>lt;sup>14</sup>Note that we report robust standard errors which correct for heteroskedasticity and serial correlation.

referenda and the formation of governments did not exert a systematic influence on Italian asset prices. As discussed above, this finding seems sensible as whether and how such events move financial markets depends on the extent to which they were anticipated and expected.

Are these financial market effects economically meaningful? One may argue that after all these contemporaneous effects are limited in size - neither a single 1% drop in equity values nor an isolated 0.1% depreciation should have a sizeable effect on Italy's economy. However, the effect shown in the tables are those that an event *individually* on average exerted on Italy's financial markets by each of the events we consider. Thus, the results indicate that in total the cumulated effect of the 131 events in the data have raised Italy's short-term interest rates by 550 basis points, lowered Italy's equity markets by more than 40% and depreciated the lira in effective terms by 12%. These numbers are indeed meaningful and substantial. One could interpret political stability as a capital stock, which is depreciated a little by each adverse shock. The impact of each individual shock may be small, but the overall impact on all shocks is to significantly depreciate the capital stock.<sup>15</sup>

# 4.2 The rollercoaster of Italy's political cycle

A clear limitation of the analysis conducted so far is that it identifies only the contemporaneous effects of the various political and other events. As discussed in detail in section 3.1, an important caveat is that events may have an impact on financial markets beyond the day when they occur and are reported. Moreover, to the extent that they are anticipated, events may already move asset prices before they take place. As outlined above, some of the events we analyse are arguably truly unexpected, such as terrorist attacks, natural catastrophes, accidents, and possibly also some resignations and other political events. By contrast, collapses of governments and outcomes of elections may partly be anticipated and hence are likely to have dynamic effects beyond what we can capture in our empirical model.

As Section 2 showed, there have been 31 government resignations and new formations since 1973. This is a remarkable number, amounting to on average almost one government per year, though the frequency of government changes has been substantially lower over the past decade. Moreover, the period in which Italy lacked a formal government was frequently quite long, in one instance more than 4 months. Each government turnover implied a period without a formal government for an average of 35 days. In total, this means that over the past 35 years Italy has been without a formal government for more than 3 years, or close to a staggering 10% of the time.<sup>16</sup>

<sup>&</sup>lt;sup>15</sup>Note that here we are assuming that the effects of the political news on asset prices are permanent. That is certainly true in our econometric model, but in reality some form of very slow mean reversion appears to be plausible. Therefore, the numbers presented here should not be taken at face value.

 $<sup>^{16}</sup>$ In practice, the previous government remains in place for normal administration, but its activity

To investigate the dynamic effects of such a political business cycle in Italy, Figure 1 illustrates the behaviour of asset prices around the collapses and formations of governments. The first and second categories in the figure show the market reaction during the two weeks around government collapses; the fourth and fifth categories indicate the movements in the two weeks around government formations; and the other category shows the remaining period after the collapse and before the formation of a new government ("no government").<sup>17</sup>

The figure underlines quite impressively the dynamics of financial market movements around collapses and formations of governments. In the weeks before and after a collapse, interest rates rise by 24 basis points (b.p.) in cumulated terms. A similar pattern is present in stock markets and FX markets. Equity markets fall by 5.0% around government resignations; while the effective exchange rate of the lira depreciates by 1.9%. A further financial market weakening takes place during the "no-government" period, i.e. before a new government is formed.

Turning to the formation process of new governments, there is a substantial positive reaction both before and after the official inauguration of a new administration: short-term interest rates drop by 30 b.p., equity returns rise and the exchange rate stabilises in the two weeks before and after the formation, respectively.

This "rollercoaster" pattern in the behaviour of Italian financial markets appears quite impressive and the magnitude substantial and economically meaningful. It indeed shows the presence of a clear and distinct political cycle reflected in Italy's financial markets. The importance of this cycle is underscored further by the fact that Italian governments changed on average once per year since 1973.

By contrast, when we repeat such a dynamic analysis for other types of events, we find a quite different picture. Figure 2 shows the behaviour of asset prices around external events (natural disasters, accidents and terrorist attacks). The figure indicates that financial markets react immediately after the event, but neither directly before or with a two-week delay after the event. This suggests that these types of events truly come unexpected, and have a one-off, permanent effect.

For the empirical analysis, it is hard to conduct a meaningful empirical test of this political cycle around the fall and rise of governments. Financial market reactions to collapses and starts of governments vary substantially, partly due to the fact that some may have been anticipated better than others and partly due to the fact that

and initiative are obviously severely curtailed.

<sup>&</sup>lt;sup>17</sup>The usual length of the time windows for these various categories is two weeks before and two weeks after the collapse; and two weeks before and two weeks after the formation of a government. The length of the remaing period without a government ("no gov.") obviously differs across the individual episodes. In instances when the period without a government is relatively short, the post-collapse and pre-start periods may be shorter so that they do not overlap. All numbers in the figures are cumulated changes over the periods shown. We do not report standard errors because this figure reports the cumulated change and is not a result of some model estimation; nonetheless the statistical significance of the event "Collapse of government" can be evaluated by looking at the first row of Table 9.

some were considered more favourable or desirable than others. We cannot, however, measure those expectations in any meaningfully and accurate way in order to include them in the empirical analysis. Moreover, including leads and lags around resignations and formations of governments in the empirical framework of equation (1) does not prove fruitful given that asset prices tend to fluctuate substantially over time. Some statistical evidence, however, is present when looking at the volatility of asset prices, a point to which we turn in the next section. We conclude by emphasising that the contemporaneous effects of political events, which we are able to identify and presented in the previous section, are not only economically meaningful, but they are also likely to constitute the lower bound of the overall effects of such events when taking into account their dynamic effects.

## 4.3 Has the euro changed anything?

We now turn to the question whether the euro has helped insulate Italy's financial markets from the negative effects of adverse political developments in Italy. There is a large and growing literature that the introduction of the euro has played a key role for financial integration in Europe (e.g. Baele et al. 2004, Ehrmann et al. 2007). Hence, for instance, short-term interest rates faced by Italian investors are no longer determined by developments specific to Italy but to the euro area as a whole. Likewise, equity returns of Italian firms are increasingly influenced and dominated by developments elsewhere in the world. Moreover, with the introduction of the euro the exchange rate for Italian firms and investors is no longer the lira but the euro, the common currency for the euro area countries. All these elements suggest that events specific to Italy should have less of an impact on asset prices relevant for Italian investors and firms. Fratzscher and Stracca (2008) conduct a cross country analysis based on the stock market reaction to political news in 30 European countries and find, by means of a difference-in-difference econometric test, that EMU appears to have dampened the reaction to domestic political news but amplified the reaction to news from other euro area countries.

To test this hypothesis, we try to understand how the sensitivity of asset prices has evolved over time and estimate the model of equation (1) using 10-year rolling windows. Figure 3 shows this evolution over time of the point estimates for the composite dummy  $D_t$  for each of the three asset prices. What is striking from the figure is that there has been a marked reduction in the reaction of Italian asset prices to Italy's political shocks over time. By the late 1990s, around the introduction of the euro, convergence had essentially taken place and asset prices no longer reacted significantly to political shocks. This convergence, however, mainly took place for money markets and equity markets, with no significant reaction of time variations for exchange rates.<sup>18</sup>

<sup>&</sup>lt;sup>18</sup>Confidence intervals are not shown in order to make the figure more tractable. For short-term interest rates and equity returns, the effects of political and external events become statistically

Next, we distinguish in the sample between the pre-1999 period and a post-1999 period, by estimating a modified version of model (1):

$$r_t = \mu + \alpha r_{t-1} + \sum \left[\beta_k^1 D_{kt} (1 - EMU_t) + \beta_k^2 D_{kt} EMU_t\right] + \sum \gamma_j z_{jt} + \varepsilon_t \qquad (2)$$

with  $EMU_t = 1$  after 1999 and  $EMU_t = 0$  before 1999. Table 10 provides the point estimates for the composite dummies. Overall, the results confirm that there is a striking difference between the pre-1999 and post-1999 periods. Italian asset prices reacted strongly and significantly to many types of political and other shocks before 1999, but did not seem to matter after 1999.

Two notes of caution are in order here. The first one is that breaking down the sample into sub-categories and into sub-periods reduces the number of observations for each point estimate significantly. This is particularly serious for those types of events which have few observations even for the full sample period. Accordingly, the tests that the coefficients in the pre-1999 and post-1999 periods are different shown in the three right-most columns in Tables 10 - do not always exhibit statistical significance. Moreover, one ideally would like to conduct a formal test whether 1999 and the introduction of the euro indeed constituted a structural break. However, conducting a formal Andrews-Ploberger break-point test is inconclusive, again owing to the small sample size. A second point is that a greater insulation of Italian investors to Italian shocks with the introduction of the euro may of course also mean that development elsewhere in Europe or globally may have become more important for asset prices and financing conditions faced by Italian investors and firms. Addressing this issue obviously goes beyond the scope of this paper, but it needs to be kept in mind as a limitation.

Finally, we conduct a finer break-down by testing whether changes in the exchange rate regime have mattered for the transmission of political shocks to asset markets. In particular, it may be that asset prices are less responsive to shocks under a pegged exchange rate regime, if the peg is sufficiently credible. Similarly, it may be that other asset prices respond differently under alternative exchange rate regimes. As discussed in Section 3, a shock may primarily affect short-term interest rates, and not exchange rates, under a credible peg, but have the opposite effect under a floating regime. Taking the regime changes for Italy as reported in Table 7, we distinguish between a floating regime of the lira (for the periods with a lira de jure float,  $FLOAT_t = 1$  and 0 otherwise), a pegged regime ( $FIX_t = 1$ ) and a euro regime ( $EURO_t = 1$ ).

$$r_t = \mu + \alpha r_{t-1} + \sum_{j=1}^{n} \left[ \beta_k^1 D_{kt} FLOAT_t + \beta_k^2 D_{kt} FIX_t + \beta_k^3 D_{kt} EURO_t \right] + \sum_{j=1}^{n} \gamma_j z_{jt} + \varepsilon_t \quad (3)$$

We find that again asset prices have largely been insulated from Italy's political shocks under the euro, and they also show that there does not seem to have been

insignificant after 1995. For exchange rates, the shocks are not statistically significant for any of the sample periods.

a marked difference in the response patterns between pegged and floating regime periods.<sup>19</sup>

In summary, the section so far has shown that Italian asset prices are highly responsive to political shocks, and that there has been a structural break with the euro. Italy's adoption of the euro has helped Italian firms and investors to be largely insulated from Italy's adverse political shocks. We next turn to checking the robustness of these results.

#### 4.4 Robustness and caveats

How robust are our results? We conduct a number of tests to verify how sensitive the results are to alternative specifications. A first test is to ask whether political events affect not only the level of Italian asset prices, but also their volatility. Based on an EGARCH specification discussed in Section 3, we find that financial market volatility has indeed been significantly higher during these periods without a formal government, in particular for money markets and equity markets.<sup>20</sup>

As a second robustness check, there are of course many factors that influence Italian asset prices, and the political events which we investigate are only a small, albeit important set of events that may affect them. It is therefore useful to check whether the results are robust to the inclusion of other important market drivers. We hence use a broad set of Italian macroeconomic announcement surprises, such as for GDP, industrial production, M2 growth, CPI and PPI inflation, unemployment, the trade balance and so on. But we also include macroeconomic news from Germany/the euro area and the United States as a measure of foreign factors influencing Italian asset prices. <sup>21</sup> Table 11 indicates that the inclusion of such important macroeconomic announcements does not alter the effect of political events on Italian asset prices. In fact, the coefficients for the composite dummy  $D_t$  in Table 11 are very similar to those of the benchmark model of Table 8, and this in spite of the fact that several of macroeconomic news indeed do exert a significant influence on asset prices. Interestingly and importantly, Italian asset prices do respond not only to Italian shocks but also to foreign shocks.

Third, we have stressed throughout the paper that the number of events (131 in total) is relatively limited. This means that the precision of the empirical estimates may suffer from such a limited sample size. But it also means that we cannot rule out that a few important events drive the empirical findings. To check for the sensitivity to outliers, we therefore remove from the estimation the 10 events (i.e. almost 10%)

<sup>&</sup>lt;sup>19</sup>Results are not reported for brevity but are available from the authors upon request.

<sup>&</sup>lt;sup>20</sup>Again, results are not reported for brevity but are available from the authors upon request.

<sup>&</sup>lt;sup>21</sup>Macroeconomic news are the surprise components of the data releases, measured as the difference between the anouncement and the market expectations. Data for the announcements and the expectations stem from MMS International and Bloomberg. One caveat is that this data is mostly available only from the early 1990s onwards. See Ehrmann et al. (2007) for a more detailed account of the data.

of the whole sample) for each asset price that had the largest daily impact on each asset price. We find that the effect of political events for this reduced sample continue to exert a statistically and economically sizeable effect on asset prices, although of course the point estimates are somewhat smaller.

Fourth, we repeat the benchmark analysis as reported in Table 8 by considering 2-day, rather than 1-day interest rate, stock price and exchange rate changes after a certain event. This robustness analysis may cater for the fact that some of the events became known too late in the day to be incorporated in asset prices on the same day; before exit polls were introduced, for example, the outcome of political and European elections was not known one to two days after the closure of the ballots. <sup>22</sup> The results of the 2-day reaction is, however, largely coincident with the benchmark results reported in Table 8.

Fifth, a further potential caveat is that political conditions in Italy have become somewhat more stable over time, which may partly be reflected in the absence of financial market responses to political shocks since 1999. The idea here is that it is not the propagation of the political shocks, but rather the size of the shocks themselves that is driving our results. On the one hand, this would not change the overall conclusion that EMU has made Italian financial markets less exposed to Italian politics; on the other hand, the channel would be a rather different from the one outline in the Introduction of this paper. It is very difficult to test this hypothesis formally, but there are some indications that more stable politics is not likely to be main driver of our results. First, the increased political stability argument should to a large extent also apply to the early and mid-1990s; however, financial markets still responded substantially to political shocks during that period. Second, Figure 4 reports the World Bank indicator for Political Stability (see Kaufmann et al., 2007) in Italy and in the so-called "EMU core" countries, including Austria, Belgium, France, Germany, Luxembourg, and the Netherlands, i.e. countries which have traditionally been economically and politically stable. Taking this indicator seriously, it can be seen that some improvement in political stability (and in particular some convergence towards the EMU core countries) was visible before EMU, but since 1999 there has been if anything a further deterioration of political stability in Italy, though short-term fluctuations in this indicator should certainly not be over-emphasised. Third, as we argue more extensively in the Conclusions, EMU could have actually reduced rather than increased the incentives for domestic political stability by curtailing the disciplinary role of financial markets.

Finally, financial integration and the adoption of the euro may, on the one hand, imply the absence of a market reaction to Italian shocks, but on the other hand, make Italy's markets more responsive to external shocks - positive as well as negative - occurring elsewhere in Europe or the world. However, we do not find evidence that Italy's financial markets systematically respond more to foreign macroeconomic news since 1999 than before. This finding is consistent with that of the literature, though

<sup>&</sup>lt;sup>22</sup>We are grateful to a referee for this correct observation.

a more detailed analysis of this issue is beyond the scope of the present paper and has been done elsewhere.<sup>23</sup>

In summary, these different pieces of evidence underline that the findings are robust to various extensions and sensitivity analyses, although some important caveats apply and our results should not be over-interpreted.

# 5 Conclusions

In this paper we have attempted to measure and assess the impact of the instability of Italy's political system, as measured through a broad range of Italian political events, on Italian financial markets (the short-term interest rate, the stock market, and the effective exchange rate). The key question we have addressed is whether the euro has helped insulate Italian asset prices from adverse political shocks originating from within Italy.

Our main result is that a sub-set of the events we consider has had a statistically and economically significant adverse impact on Italian financial markets in the period before the introduction of the euro. This is particularly the case for the collapse of governments and politically motivated terrorist attacks, events that have unfortunately been rather frequent in postwar Italy. We find evidence of a structural break around the introduction of the euro, whereby the impact of political events becomes much more subdued or non-existent. Moreover, these results are robust to a number of extensions and sensitivity tests, although they still remain subject to some important caveats.

The main implication of our study is that, to the extent that Italy remains a politically unstable country (at least in comparison with other advanced countries), the euro may be protecting Italy from the fallout of its own political instability, and that this should be ascribed as an important positive contribution of the introduction of the euro in Italy. On the other hand, this may also imply a lower responsiveness of asset prices to domestic events, which may reduce the disciplining role of financial markets on politicians. Though not covered in this paper due to data limitations, for a country with a high public debt like Italy the effect on long-term government bond yields is going to be particularly relevant in that respect. A cursory look at the evidence on the World Bank data on Political Stability presented in Figure 4 is not totally inconsistent with this interpretation, though short term movements should not be overemphasised. On the whole, our results identify another important economic dimension and channel for countries with a comparably weak political system to be affected by the participation in a monetary union.

<sup>&</sup>lt;sup>23</sup>For instance, Ehrmann et al. (2007) show that bond yields of individual euro area countries - including Italy - have started to respond in a more similar and homogenous manner but not always necessarily more strongly to foreign shocks since the introduction of the euro.

# References

- [1] Alesina, A., Ozler, A., Roubini, N. and P. Swagel (1996): "Political instability and economic growth", Journal of Economic Growth, 1, 2, pp. 189-211.
- [2] Alesina, A. and R. Perotti (1996): "Income distribution, political instability, and investment," European Economic Review, Elsevier, 40, 6, pp. 1203-12.
- [3] Afonso, A., Schuknecht, L. and V. Tanzi (2003): "Public sector efficiency: an international comparison", ECB Working Paper No. 242.
- [4] Artis, M. (2003): "Reflections on the optimal currency area (OCA) criterion in the light of EMU", International Journal of Finance and Economics, pp. 297-307.
- [5] Bachman, D. (1992): "The effect of political risk on the forward exchange bias: the case of elections", Journal of International Money and Finance, 11, 2, pp. 208-219.
- [6] Baldwin, A. (2006): "The euro's trade effects", ECB Working Paper n. 594.
- [7] Baele, L., A. Ferrando, P. Hördahl, E. Krylova and C. Monnet (2004): "Measuring financial integration in the euro area," ECB Occasional Paper No. 14, May 2004.
- [8] Bertola, G. and R. Caballero (1992): "Target Zones and Realignments", American Economic Review 82:3, pp.520-536.
- [9] Bernhard, W. and D. Leblang (2006): "Polls and pounds: public opinion and exchange rate behaviour in Britain", Quarterly Journal of Political Science, 1, pp. 25-47.
- [10] Blomberg, S. B. and G. Hess (1997): "Politics and exchange rate forecasts", Journal of International Economics, 43, 1-2, pp. 189-205.
- [11] Brown, S. J. and J. B. Warner. (1985) "Using daily stock returns: the case of event studies", Journal of Financial Economics, 14, pp. 3-31.
- [12] Cappiello, L., P. Hördahl, A. Kadareja and S. Manganelli (2005): "What effects is EMU having on the euro area and its member countries?", ECB Working Paper No. 598.
- [13] Chen, A. H. and T. F. Siems (2004): "The effects of terrorism on global capital markets", European Journal of Political Economy, 20, pp. 349-366.
- [14] Draghi, M. (2007): "Riccardo Faini: un economista al servizio delle istituzioni", speech at the University of Brescia, Italy, 12 September.

- [15] Eichengreen, B. and J. Frieden eds. (2001): The political economy of European Monetary Unification, Westview Press, Boulder.
- [16] Ederington, L. and J. H. Lee (1993): "How markets process information: news releases and volatility", Journal of Finance, 48, pp. 1161-1191.
- [17] Ehrmann, M., M. Fratzscher, R. Gürkaynak and E. Swanson (2007): "Convergence and anchoring of yield curves in the euro area," CEPR Discussion Paper No. 6456, September 2007.
- [18] Ehrmann, M., M. Fratzscher, R. Rigobon (2005): "Stocks, bonds, money markets and exchange rates: Measuring international financial transmission," NBER Working Paper 11166.
- [19] Eldor, R. and R. Melnick (2004): "Financial markets and terrorism", European Journal of Political Economy, 20, 2, pp. 367-386.
- [20] Engel, C. and J. Rogers (2004): "European product market integration after the euro", Economic Policy, July, pp. 347-384.
- [21] European Central Bank. (2008) 1998-2008, Monthly Bulletin, 10th Anniversary of the ECB.
- [22] European Commission. (2008) EMU@10: Successes and challenges after 10 years of Economic and Monetary Union, Communication from the Commission to the European Parliament, the Council, the European Economic and Social Committee, the Committee of the Regions and the European Central Bank.
- [23] Feldstein, M. (1997): "The political economy of the European Economic and Monetary Union: political sources of an economic liability", Journal of Economic Perspectives, 11, 4, pp. 23-42.
- [24] Fornari, F., Monticelli, C., Pericoli, M. and M. Tivegna (2002): "The impact of news on the exchange rate of the lira and long-term interest rates", Economic Modelling, pp. 611-639.
- [25] Frankel, J. and A. Rose (1997): "Is EMU more justifiable ex post than ex ante?", European Economic Review, 41, pp. 753-760.
- [26] Fratzscher, M. and L. Stracca (2009): "The Political Economy under Monetary Union: Has the Euro Made a Difference?", Economic Policy, forthcoming.
- [27] Freeman, J. R., Hays, J. C. and H. Stix (2000): "Democracy and markets: the case of exchange rates", American Journal of Political Science, 44, 3, pp. 449-468.
- [28] Garofalo, P. (2005): "Exchange rate regimes and economic performance: the Italian experience", Quaderni dell'Ufficio Ricerche Storiche N. 10.

- [29] Giannone, D. and L. Reichlin (2006): "Trends and cycles in the euro area: how much heterogeneity and should we worry about it?", ECB Working Paper n. 595.
- [30] Giavazzi, F. and F. Torres eds. (1993): Adjustment and growth in the European Monetary Union, Cambridge: Cambridge University Press.
- [31] Ginsborg, P. (2003). *Italy and Its Discontents: Family, Civil Society, State* (1980-2001), New York and Houndsmills, Basingstoke, Hampshire, England: Palgrave Macmillan.
- [32] Guidolin, M. and E. La Ferrara (2005): "The Economic Effects of Violent Conflict: Evidence from Asset Markets Reactions", working paper, Bocconi University.
- [33] Issing, O. (2005): "One size fits all! A single monetary policy for the euro area", speech at the International Research Forum, Frankfurt am Main, 20 May.
- [34] Kaufmann, D., Kraay, A. and M. Mastruzzi (2007): "Governance matters VI: Governance indicators for 1996-2006", World Bank Policy Research Working Paper No. 4280.
- [35] Kugler, P. and B. Weder (2005): "Why are returns on Swiss franc assets so low? Rare events solve the puzzle", CEPR Discussion Paper, No. 5181.
- [36] Lane, P. (2006): "The real effects of EMU", CEPR Discussion Paper No. 5536.
- [37] Lobo, B. and D. Tufte (1998): "Exchange rate volatility: does politics matter?", Journal of Macroeconomics, 20, 2, pp. 351-365.
- [38] Mongelli, F. (2005): "What is EMU telling us about the Optimum Currency Area properties?", Journal of Common Market Studies, 43, 3, pp. 607-635.
- [39] Nelson, D. (1991): "Conditional Heteroskedasticity in Asset Returns: A New Approach," Econometrica 59:2, 347-70.
- [40] Ramcharan, R. (2007): "Does the exchange rate regime matter for real shocks? Evidence from windstorms and earthquakes", Journal of International Economics, 73, pp. 31-47.
- [41] Rigobon, R. and B. Sack (2005): "The effects of war risk on US financial markets", Journal of Banking and Finance, 29, pp. 1769-1789.
- [42] Rose, A. K. (2000): "One money, one market: estimating the effect of common currencies on trade", Economic Policy, 30.

- [43] Siokis, F. and P. Kapopoulos (2003): "Electoral management, political risk and exchange rate dynamics: the Greek experience", Applied Financial Economics, 13, 4, pp. 279-285.
- [44] Zussman, A. and N. Zussman (2006): "Assassinations: evaluating the effectiveness of an Israeli counter-terrorism policy using stock market data", Journal of Economic Perspectives 20, pp. 193-206.

Table 1. Elections for the national and European Parliament in Italy

Date	Election
20-Jun-76	National Parliament
03-Jun-79	National Parliament
10-Jun-79	European Parliament
26-Jun-83	National Parliament
17-Jun-84	European Parliament
14-Jun-87	National Parliament
18-Jun-89	European Parliament
05-Apr-92	National Parliament
27-28 March 1994	National Parliament
12-Jun-94	European Parliament
21-Apr-96	National Parliament
13-Jun-99	European Parliament
13-May-01	National Parliament
12-Jun-04	European Parliament
9-10 April 2006	National Parliament

Source: Website of the Italian Government.

Table 2. Formation and resignation of national governments in Italy

Government	Start End	d	Government	Start	End
Andreotti II	26-Jun-72	02-Jun-73	Fanfani VI	17-Apr-87	28-Apr-87
Rumor IV	07-Jul-73	03-Mar-74	Goria	27-Jun-87	11-Mar-88
Rumor V	14-Mar-74	03-Oct-74	De Mita	13-Apr-88	19-May-89
Moro IV	23-Nov-74	07-Jan-76	Andreotti VI	22-Jul-89	29-Mar-91
Moro V	12-Feb-76	30-Apr-76	Andreotti VII	12-Apr-91	24-Apr-92
Andreotti III	29-Jul-76	16-Jan-78	Amato	28-Jun-92	22-Apr-93
Andreotti IV	11-Mar-78	31-Jan-79	Ciampi	28-Apr-93	16-Apr-94
Andreotti V	20-Mar-79	31-Mar-79	Berlusconi	10-May-94	22-Dec-94
Cossiga	04-Aug-79	19-Mar-80	Dini	17-Jan-95	17-May-96
Cossiga II	04-Apr-80	27-Sep-80	Prodi	17-May-96	09-Oct-98
Forlani	18-Oct-80	26-May-81	D'Alema	21-Oct-98	18-Dec-99
Spadolini	28-Jun-81	06-Aug-82	D'Alema II	22-Dec-99	19-Apr-00
Spadolini II	23-Aug-82	13-Nov-82	Amato II	25-Apr-00	31-May-01
Fanfani V	01-Dec-82	29-Apr-83	Berlusconi II	11-Jun-01	20-Apr-05
Craxi	04-Aug-83	07-Jun-86	Berlusconi III	23-Apr-05	16-May-06
Craxi II	01-Aug-86	03-Mar-87	Prodi II	16-May-06	in office at end 2007

Source: Centro Studi sulla Resistenza, cross checked with BBC news and other news agencies.

Note that the end indicates the actual collapse of the government coalition or the resignation of the Prime Minister.

Table 3. Main terrorist attacks and crime with political connotation or ramifications

Event	Date
Bomb attack in Milan police station	17-May-73
Bomb attack in Piazza della Loggia	28-May-74
Attack on Italicus train	04-Aug-74
Pasolini murder	02-Nov-75
Kidnapping of Aldo Moro	16-Mar-78
Killing of Aldo Moro	09-May-78
Murder of Mino Pecorelli	20-Mar-79
Murder of judge Ambrosoli	12-Jul-79
Murder of Bachelet	12-Feb-80
Murder of Walter Tobagi	28-May-80
Air disaster in Ustica	27-Jun-80
Carnage at Bologna train station	02-Aug-80
Publication P2 lists	20-May-81
Murder/suicide of Roberto Calvi	17-Jun-82
Murder of Dalla Chiesa	03-Sep-82
Chinnici carnage	29-Jul-83
Attack on train 904	23-Dec-84
Murder of Ezio Tarantelli	27-Mar-85
Fiumicino carnage	27-Dec-85
Murder of Michele Sindona	20-Mar-86
Murder of Salvo Lima	12-Mar-92
Murder of Giovanni Falcone	23-May-92
Murder of Paolo Borsellino	19-Jul-92
Bomb attack in Via dei Georgofili,	£ 27-May-93
Bomb attack in Via Palestro, Milan	27-Jul-93
Murder of Massimo D'Antona	20-May-99
Murder of Marco Biagi	19-Mar-02

Source: Ginsborg (2003) and BBC news.

Table 4. Major natural catastrophes and accidents in Italy

Event	Date	Victims (deaths)
Earthquake in Friuli	06-May-76	965
Seveso dioxine contamination	10-Jul-76	-
Earthquake in Irpinia	23-Nov-80	2,914
Flooding in Stava	19-Jul-85	268
Moby Prince collision	10-Apr-91	140
Villafranca air crash	13-Dec-95	49
Earthquake in Umbria and Marche	26-Sep-97	11
Cermis accident	03-Feb-98	20
Flooding in Sarno	05-May-98	137
Fire in Monte Bianco tunnel	24-Mar-99	39
Milano Linate air disaster	08-Oct-01	118
Pirelli skyscraper hit by plane	18-Apr-02	3
Earthquake in San Giuliano	31-Oct-02	28

Source: BBC news.

Table 5. Main referenda in Italy

Referendum	Date
Divorce	12-May-74
Public order	11-Jun-78
Abortion	17-May-81
Scala Mobile (a)	10-Jun-85
Electoral law and others	19-Apr-93
Public employment and others	01-Jun-95
Article 18 of Workers Statute	15-Jun-03

Source: Italian Government website.

Table 6. Other important political events, miscellanea

Event	Date
Resignation of Head of State Leone	15-Jun-78
Sigonella confrontation between Italian police and US troops	10-Oct-85
Lybian rockets on Lampedusa island	15-Apr-86
Arrest of Mario Chiesa	17-Feb-92
Mr Craxi resigns from PSI	11-Feb-93
Parliament denies inquiry authorisation for Mr Craxi	29-Apr-93
Suicide of Gabriele Cagliari	20-Jul-93
Suicide of Raul Gardini	23-Jul-93

Source: BBC news.

Table 7: Exchange rate regimes for Italy, 1973-2007

Period	De facto regime	De jure regime
Feb. 1973 – Mar. 1976	Managed float	Float
Apr. 1976 – Feb. 1979	Crawling peg	Float
Mar. 1979 – Jan. 1987	Crawling peg	Peg to DM
Feb. 1987 – Jan. 1990	Soft peg	Peg to DM
Feb. 1990 – Aug. 1992	Soft peg	Peg to DM
Sep. 1992 – Mar. 1993	Float	Float
Apr. 1993 – Apr. 1996	Managed float	Float
May 1996 – Oct. 1996	Soft peg	Float
Nov. 1996 – Dec. 1998	Soft peg	Peg to DM
Since Jan. 1999	Euro	Euro

Source: Garofalo (2005)

Table 8: Benchmark results: Effect of political and external events on Italian asset prices, 1973-2007

	Full sample 1973-2007				
	interest rate	equity return	exchange rate		
All events	4.198** 1.737	-0.314** 0.128	-0.092** 0.046		
Political events I - negative	8.892*** 3.012	-0.912*** 0.249	-0.229*** 0.078		
Political events II - ambiguous	-2.259	0.2	0.074		
External events	2.908 7.997*** 2.398	0.19 -0.398** 0.194	0.047 -0.172 0.105		
Controls:		0.134	0.103		
German interest rate	0.114 0.099				
World equity returns		0.553*** 0.018			
Monday dummy	0.198	-0.054 0.035	-0.009 0.013		
Friday dummy	0.98	0.063**	-0.003 0.01		
Constant	-0.466 0.467	0.03 0.017 0.016	-0.014*** 0.005		
# observations	7836	9054	9054		

Notes: The table shows the estimates of equation (4) for event categories. The small numbers in Italics show robust standard errors. \*\*\*, \*\*, \* indicate statistical significance at the 1%, 5%, and 10% levels, respectively.

Table 9: Breakdown by type of event: Effect of political and external events on Italian asset prices, 1973-2007

	<b>Full sample 1973-2007</b>				
	interest rate	equity return	exchange rate		
Political events I - negative					
Collapse of government	7.306**	-0.902***	-0.221**		
	3.637	0.298	0.092		
Other political events	14.040***	-0.947**	-0.259**		
	4.416	0.37	0.125		
Political events II - ambiguous					
Elections	-4.099	0.692	0.154		
	4.484	0.455	0.107		
Referendum	15.545	0.776	0.046		
	9.793	0.501	0.134		
Start of government	-4.682	-0.146	0.04		
	3.594	0.185	0.053		
External events					
Natural disasters & accidents	3.083	-0.461*	-0.323		
	2.169	0.24	0.3		
Terrorist & Mafia attacks	10.345***	-0.367	-0.100*		
	3.256	0.263	0.052		
Controls	Yes	Yes	Yes		
# observations	7836	9054	9054		

Notes: The table shows the estimates of equation (4) for the various event types. The small numbers in Italics show robust standard errors. \*\*\*, \*\*, \* indicate statistical significance at the 1%, 5%, and 10% levels, respectively.

Table 10: Pre-euro vs. post-euro period breakdown: Effect of political and external events on Italian asset prices

	Pre-1999		I	Post-1999		significance pre-1999 vs post-1999			
	interest rate	equity return	exchange rate	interest rate	equity return	exchange rate	interest rate	equity return	exchange rate
All events	4.976** 2.083	-0.387*** 0.145	-0.100* 0.053	0.576 0.503	0.09 0.218	-0.048 0.041	0.033**	0.068*	0.443
Political events I - negative	10.344*** 3.455	°-0.973*** 0.278	-0.247*** 0.088	0.475 0.576	-0.492 0.395	-0.104 0.084	0.005***	0.319	0.239
Political events II - ambiguous	-3 3.6	0.12 0.219	0.105* 0.055	0.698 0.693	0.583** 0.295	-0.079 0.057	0.301	0.207	0.019**
External events	9.626*** 2.807	-0.440** 0.221	-0.211* 0.122	0.4 0.437	-0.16 0.325	0.046 0.062	0.001***	0.477	0.059*
Controls # observations	Yes 5565	Yes 6783	Yes 6782	Yes 2271	Yes 2271	Yes 2271			

Notes: The table shows the estimates of equation (5), pre-1999 vs. post-1999. The small numbers in Italics show robust standard errors. \*\*\*, \*\*, \* indicate statistical significance at the 1%, 5%, and 10% levels, respectively. "Significance" provides the p-values of a t-test for equality of respective point estimates for the pre-1999 vs. post-1999 sub-periods.

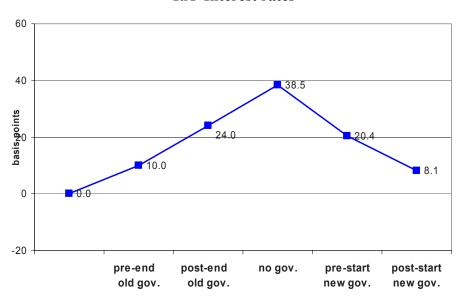
Table 11: Robustness II: Effects on Italian asset prices - controlling for Italian, German/euro area and US macroeconomic news

	<b>Full sample 1973-2007</b>			
	interest rate	equity return	exchange rate	
All events	4.240** 1.756	-0.317** 0.129	-0.091*** 0.046	
Italian macro news:				
GDP growth	2.124**	0.507**	0.014	
Industrial orders	0.752	-0.071	0.022	
Industrial production	0.145	0.029	-0.024	
M2 growth	1.349	-0.312***	-0.787***	
CPI inflation	0.038	0.087	0.061**	
PPI inflation	0.995**	-0.203*	0.032	
Retail sales	0.061	-0.098	0.033	
Trade balance	0.79	-0.122	-0.060**	
Unemployment rate	-1.183	0.142	-0.092	
Wage changes	-0.347	0.135	0.022	
German/euro area macro news:				
GDP growth	-0.107	0.818**	-0.285	
IFO business confidence	1.125	0.022	-0.417***	
Industrial production	-0.338	0.068	0.022	
M3 growth	9.105**	0.222	0.141**	
CPI inflation	0.011	0.006	-0.071**	
PPI inflation	1.085	-0.046	-0.007	
Retail sales	-0.578	-0.054	0.041	
Trade balance	0.087	-0.015	-0.03	
Unemployment rate	-0.466	0.018	-0.036	
US macro news:				
GDP growth	1.246	0.579**	-0.132	
ISM / NAPM	1.53	0.2	-0.195***	
Non-farm payrolls	1.123	0.400***	-0.092***	
Consumer confidence	0.21	0.466	-0.212**	
Industrial production	0.125	0.133	-0.054*	
CPI inflation	-1.979	-0.146	0.010	
PPI inflation	0.857	0.054	-0.002	
Retail sales	2.187	0.154	-0.075	
Trade balance	2.737	1.102*	-0.620***	
Unemployment rate	-3.745	-0.239	0.320**	
Workweek	0.837	0.095	-0.101	
# observations	7836	9054	9053	

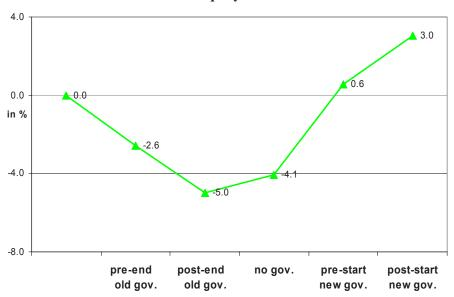
Notes: The table shows the estimates of equation (4), which controls in addition for the most relevant Italian, German/euro area and US macroeconomic news. Standard errors are not shown for brevity reasons. \*\*\*, \*\*, \* indicate statistical significance at the 1%, 5%, and 10% levels, respectively.

Figure 1: The Italian "rollercoaster" – asset price movements around collapses and formations of Italian governments, 1973-2007

#### 1.A Interest rates



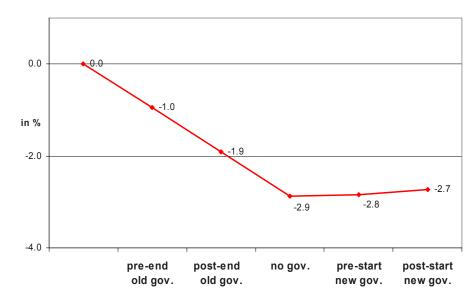
# I.B Equity returns



cont. ...

Figure 1: ...cont.

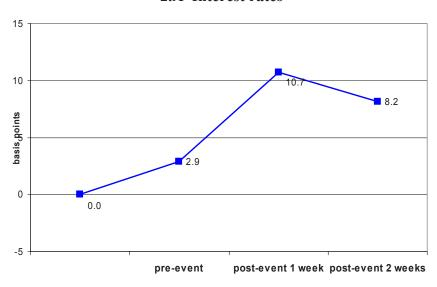
#### 1.C Exchange rates



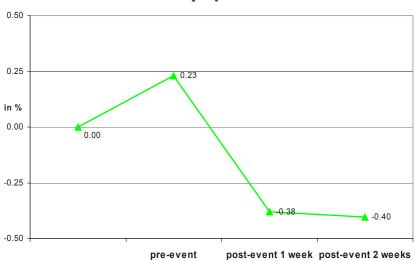
Notes: The figures show the cumulated reaction of asset prices during periods around the collapses and the formations of governments: "pre-end old gov." for the two weeks before and "post-end old gov." for the day of and the two weeks after the collapse of a government; "pre-start new gov." for the two weeks before and "post-stat new gov." for the day of and the two weeks after the start of a new government. "no gov." is for the remaining period after the collapse and before the formation of a new government. All numbers are cumulated changes in basis points (for interest rates) or in percent (for equity returns and exchange rates). In total there were 32 governments in 1973-2007; see section 2 for details.

Figure 2: The Italian "rollercoaster" – asset price movements around external events (natural disasters, accidents and terrorist attacks), 1973-2007





### 2.B Equity returns



cont. ...

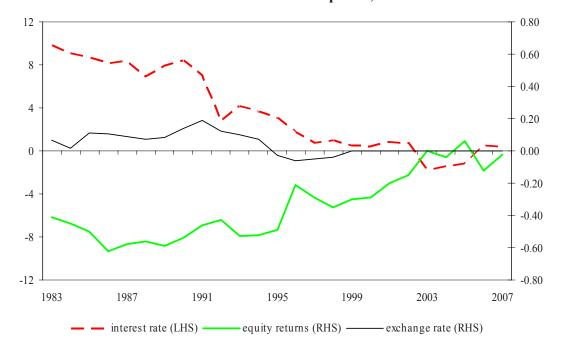
Figure 2: ...cont.

#### 2.C Exchange rates



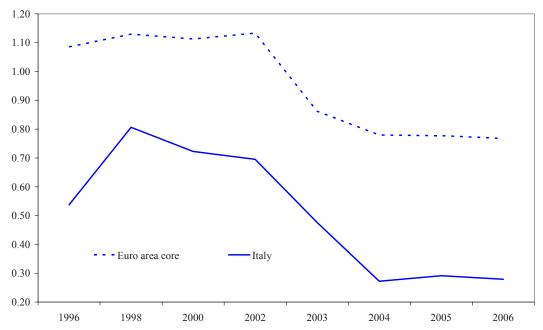
Notes: The figures show the cumulated reaction of asset prices during periods around external events (natural disasters, accidents and terrorist attacks): "pre-event" shows the movement for the week before, "post-event 1 week" for the first week after, and "post-event 2 weeks" for the second week after the event. All numbers are cumulated changes in basis points (for interest rates) or in percent (for equity returns and exchange rates). In total there were 25 of such external events in 1973-2007; see section 2 for details.

Figure 3: Time variations – 10-year recursive estimates for effect of political and external events on Italian asset prices, 1973-2007



Notes: The figure shows the estimates of equation (4), using recursive 10-year windows, with the year in the figure indicating the last year of the window (e.g. the numbers for 1983 provide the parameter estimates for the window 1974-1983). Confidence intervals are not shown in order to make the figure more tractable. For short-term interest rates and equity returns, the effects of political and external events become statistically insignificant after 1995. For exchange rates, the shocks are not statistically significant for any of the sample periods.

Figure 4. World Bank indicator for Political Stability, Italy and "EMU core" countries



Source: World Bank Governance Indicators. See Kaufmann et al. (2007) for further information. The euro area core is an average of the indicator for Austria, Belgium, France, Germany, Luxembourg and the Netherlands. A higher level of the indicator indicates a higher degree of political stability.

#### **European Central Bank Working Paper Series**

For a complete list of Working Papers published by the ECB, please visit the ECB's website (http://www.ecb.europa.eu).

- 1016 "When does lumpy factor adjustment matter for aggregate dynamics?" by S. Fahr and F. Yao, March 2009.
- 1017 "Optimal prediction pools" by J. Geweke and G. Amisano, March 2009.
- 1018 "Cross-border mergers and acquisitions: financial and institutional forces" by N. Coeurdacier, R. A. De Santis and A. Aviat, March 2009.
- "What drives returns to euro area housing? Evidence from a dynamic dividend-discount model" by P. Hiebert and M. Sydow, March 2009.
- "Opting out of the Great Inflation: German monetary policy after the break down of Bretton Woods" by A. Beyer, V. Gaspar, C. Gerberding and O. Issing, March 2009.
- 1021 "Rigid labour compensation and flexible employment? Firm-level evidence with regard to productivity for Belgium" by C. Fuss and L. Wintr, March 2009.
- 1022 "Understanding inter-industry wage structures in the euro area" by V. Genre, K. Kohn and D. Momferatou, March 2009.
- 1023 "Bank loan announcements and borrower stock returns: does bank origin matter?" by S. Ongena and V. Roscovan, March 2009.
- 1024 "Funding liquidity risk: definition and measurement" by M. Drehmann and K. Nikolaou, March 2009.
- 1025 "Liquidity risk premia in unsecured interbank money markets" by J. Eisenschmidt and J. Tapking, March 2009.
- 1026 "Do house price developments spill over across euro area countries? Evidence from a global VAR" by I. Vansteenkiste and P. Hiebert, March 2009.
- 1027 "Long run evidence on money growth and inflation" by L. Benati, March 2009.
- 1028 "Large debt financing: syndicated loans versus corporate bonds" by Y. Altunbaş, A. Kara and D. Marqués-Ibáñez, March 2009.
- 1029 "The role of fiscal transfers for regional economic convergence in Europe" by C. Checherita, C. Nickel and P. Rother, March 2009.
- 1030 "Forecast evaluation of small nested model sets" by K. Hubrich and K. D. West, March 2009.
- 1031 "Global roles of currencies" by C. Thimann, March 2009.
- 1032 "Assessing long-term fiscal developments: a new approach" by A. Afonso, L. Agnello, D. Furceri and R. Sousa, March 2009.
- 1033 "Fiscal competition over taxes and public inputs: theory and evidence" by S. Hauptmeier, F. Mittermaier and J. Rincke, March 2009.
- 1034 "The role of the United States in the global economy and its evolution over time" by S. Dées and A. Saint-Guilhem, March 2009.

- 1035 "The role of labor markets for euro area monetary policy" by K. Christoffel, K. Kuester and T. Linzert, March 2009.
- 1036 "Search in the product market and the real business cycle" by T. Y. Mathä and O. Pierrard, March 2009.
- 1037 "What do asset prices have to say about risk appetite and uncertainty?" by G. Bekaert, M. Hoerova and M. Scheicher, March 2009.
- 1038 "Are 'intrinsic inflation persistence' models structural in the sense of Lucas (1976)?" by L. Benati, March 2009.
- 1039 "Real Time' early warning indicators for costly asset price boom/bust cycles: a role for global liquidity" by L. Alessi and C. Detken, March 2009.
- 1040 "The external and domestic side of macroeconomic adjustment in China" by R. Straub and C. Thimann, March 2009.
- 1041 "An economic capital integrating credit and interest rate risk in the banking book" by P. Alessandri and M. Drehmann, April 2009.
- 1042 "The determinants of public deficit volatility" by L. Agnello and R. M. Sousa, April 2009.
- 1043 "Optimal monetary policy in a model of the credit channel" by F. De Fiore and O. Tristani, April 2009.
- 1044 "The forecasting power of international yield curve linkages" by M. Modugno and K. Nikolaou, April 2009.
- "The term structure of equity premia in an affine arbitrage-free model of bond and stock market dynamics" by W. Lemke and T. Werner, April 2009.
- 1046 "Productivity shocks and real exchange rates: a reappraisal" by T. A. Peltonen and M. Sager, April 2009.
- 1047 "The impact of reference norms on inflation persistence when wages are staggered" by M. Knell and A. Stiglbauer, April 2009.
- 1048 "Downward wage rigidity and optimal steady-state inflation" by G. Fagan and J. Messina, April 2009.
- 1049 "Labour force participation in the euro area: a cohort based analysis" by A. Balleer, R. Gómez-Salvador and J. Turunen, May 2009.
- 1050 "Wealth effects on consumption: evidence from the euro area" by R. M. Sousa, May 2009.
- "Are more data always better for factor analysis? Results for the euro area, the six largest euro area countries and the UK" by G. Caggiano, G. Kapetanios and V. Labhard, May 2009.
- 1052 "Bidding behaviour in the ECB's main refinancing operations during the financial crisis" by J. Eisenschmidt, A. Hirsch and T. Linzert, May 2009.
- "Inflation dynamics with labour market matching: assessing alternative specifications" by K. Christoffel,
   J. Costain, G. de Walque, K. Kuester, T. Linzert, S. Millard and O. Pierrard, May 2009.
- 1054 "Fiscal behaviour in the European Union: rules, fiscal decentralization and government indebtedness" by A. Afonso and S. Hauptmeier, May 2009.
- 1055 "The impact of extreme weather events on budget balances and implications for fiscal policy" by E. M. Lis and C. Nickel, May 2009.

- 1056 "The pricing of subprime mortgage risk in good times and bad: evidence from the ABX.HE indices" by I. Fender and M. Scheicher, May 2009.
- 1057 "Euro area private consumption: Is there a role for housing wealth effects?" by F. Skudelny, May 2009.
- 1058 "National prices and wage setting in a currency union" by M. Sánchez, May 2009.
- 1059 "Forecasting the world economy in the short-term" by A. Jakaitiene and S. Dées, June 2009.
- 1060 "What explains global exchange rate movements during the financial crisis?" by M. Fratzscher, June 2009.
- 1061 "The distribution of households consumption-expenditure budget shares" by M. Barigozzi, L. Alessi, M. Capasso and G. Fagiolo, June 2009.
- 1062 "External shocks and international inflation linkages: a global VAR analysis" by M. Lombardi and A. Galesi, June 2009.
- "Does private equity investment spur innovation? Evidence from Europe" by A. Popov and P. Roosenboom, June 2009.
- 1064 "Does it pay to have the euro? Italy's politics and financial markets under the lira and the euro" by M. Fratzscher and L. Stracca, June 2009

