

ECB Bond Market Contact Group

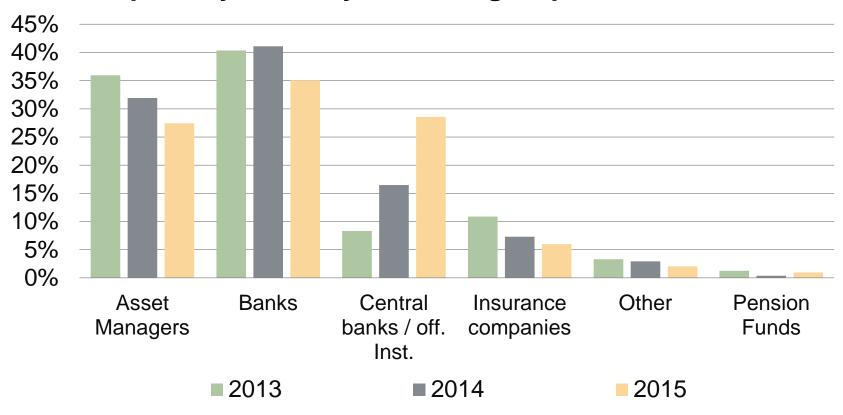
Impact of the APP on euro area and global financial markets

Dr. Frank Engels Frankfurt am Main 30 June 2015



Asset managers like Union Investment are most affected by CBPP 3

Share in primary deals by investor group



Source: Bloomberg, Credit Agricole, ECBC



The longer monotonous purchases exist, the more it complicates proper market pricing





- After the announcement effect of CBPP 3 and the adjustments in finding NIPs in Q4 2014, Min-Max-Spread did not move despite current rates volatility and changed risk assessment
- In portfolio construction or VaR models the real underlying (spread) risk in Covered Bonds isn't reflected properly and dragged down artificially with unnecessary consequences
- A rather flexible approach should be adopted, i.e. a gradual reduction in purchasing to reflect supply situation

Source: iBoxx Covered Bonds, sub-indices on country basis. Shown is difference between lowest and highest ASW



The ABSPP shows unexpected effects on spreads and new issue volumes

- Effects on spreads might be temporary
 - Spreads of eligible and non-eligible paper tightened right after the announcement of the program with strongest effects on peripheral ABS
 - ABSPP volume is far lower than the market expected, which lead to spread widening in peripheral ABS (Portuguese and Spanish RMBS being most effected)
- New issue market is shrinking in EMU countries
 - Overall growth in European new issuance is coming from UK RMBS as well as CLOs
 - Placed ABS issuance in EMU is shrinking since 2014, while retained issuance is down for 2015 compared to 2014



Market mechanism is adversely affected by the combination of TLTRO, ABS-repo and ABSPP

- Issuance for funding is too costly low incentive to issue publicly placed ABS
 - Cheap funding via TLTRO has diminishing effect on ABS new issuance
 → same mechanism as with FLS in UK and dropping RMBS new issuance in 2012/2013
 - Combined with cheap repo facility for retained ABS, publicly placed ABS is far too expensive
 - → strongest effect for peripheral ABS: new issuance mainly in core countries, peripheral issues mostly retained
- Demand and pricing
 - Investors demand for new issue is high: even very tight Dutch RMBS more than two times oversubscribed on average
 - ABSPP's current focus in new issuance is on core assets like Dutch RMBS and German Auto ABS, peripheral ABS are scarcely purchased
 - → steering function is not used for peripheral ABS
- Issuance for regulatory capital
 - Placing mezzanine tranches necessary for capital efficiency, but regulatory treatment is far too punitive → no incentive for investors



Combination of ABS-repo and ABSPP has high potential to revive the market even after TLTRO

- Currently, the ECB seems to keep lending alive through TLTRO and retained ABS repo only but not by increasing placed issuance
- Due to cheaper funding costs by retaining ABS for repo a potential exit of TLTRO will only lead to an increase of retained ABS but not help placed issuance
- The combination of ABS-repo with ABSPP could be much more powerful:
 - Including a minimum amount of publicly placed paper of the same issue (for example 50%) in the requirements for repo eligibility could be very positive to the market:
 - → increase in placed new issue while controlling retained ABS volume
 - → ABSPP could well support the placement of the minimum amount
 - → efficient market pricing with cheap repo funding at the same time
 - → marketable structures will be created*
 - → incentive to publicly place ABS will increase

^{*}a lot of retained ABS are not marketable due to their unusual structure, e.g. fix rate tranches of retained Dutch RMBS only benefiting the originator; retained ABS that has been placed afterwards needed to be restructured first



Issues for discussion

- 1. What are in your view the long-term implications of the APP for the European and global financial markets, including market structure and volatility?
- 2. Do you see any conflicts between the APP programme and (i) other ECB's liquidity-providing operations, and (ii) liquidity regulations?
- 3. In view of EBA's public hearing on 26 June, what are in your view the implications from Qualifying Securitisation for ABS markets and for new issuance?

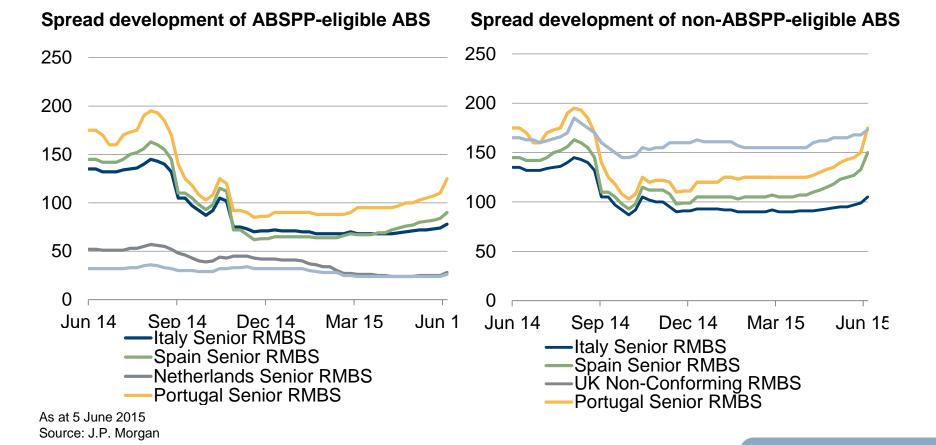


Appendix



The ABS purchase programme already considerably affected the markets prior to its implementation

Disappointing volumes support peripheral widening

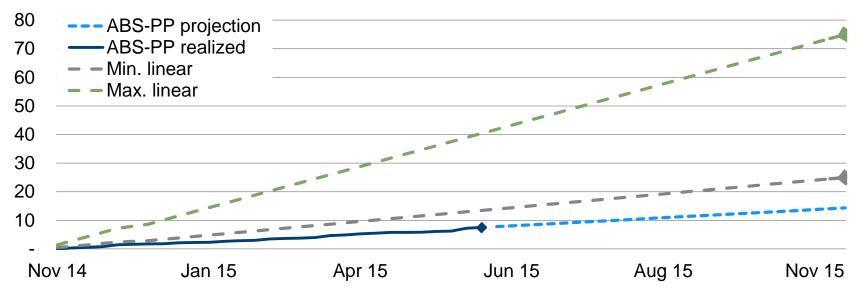




The ABSPP did not meet market expectations and is lagging behind the speed of the covered bond program

ABSPP purchases in EUR	Barclays	Jefferies	J.P. Morgan	Nomura
Time horizon	12 months	12-18 months	12 months	2015
Expectation	50-70 bln.	30 bln.	75 bln.	25-35 bln.

ABSPP realized versus expected volumes (in billion euros)



As at 21 April 2015

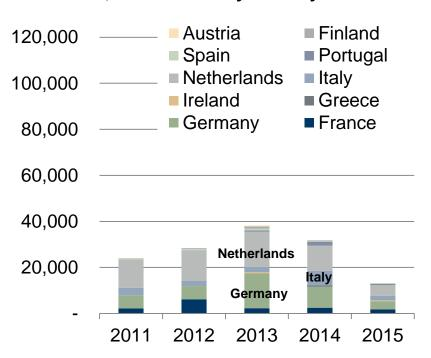
Source: Bloomberg, JP, Nomura, Barclays, Jefferies



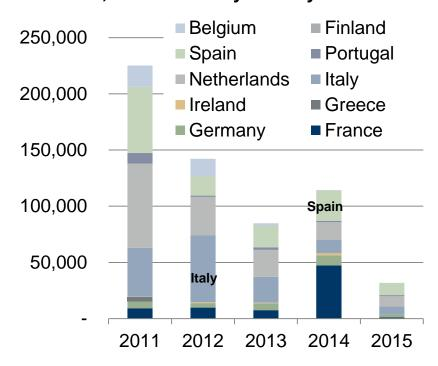
The EMU new issue ABS market for placed issuance is shrinking

 Placed new issue is shrinking and mainly consists of core ABS while Spanish paper can only be found in retained ABS

New issue volume of placed ABS for EMU countries, in mln. EUR by country



New issue volume of retained ABS for EMU countries, in mln. EUR by country



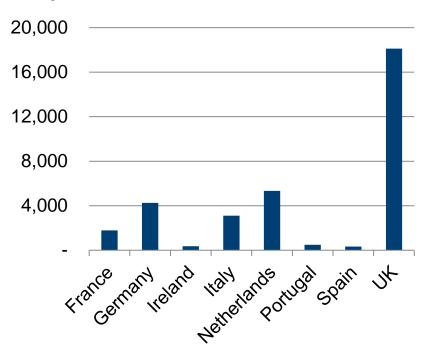
As at 11 June 2015 Source: J.P. Morgan



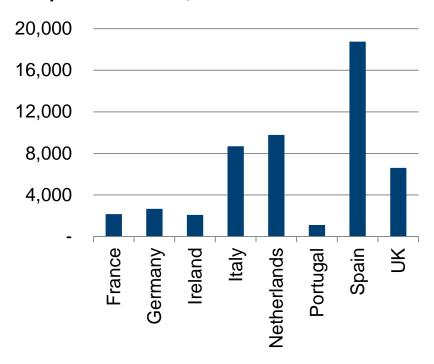
The ABSPP did not change the overall dynamic created by the combination of cheap ABS repo and TLTRO

Spain clearly dominates retained issuance while UK clearly outnumbers EMU placed ABS issuance

New issue volume of placed ABS since the inception of ABSPP, in mln.



New issue volume of retained ABS since the inception of ABSPP, in mln.



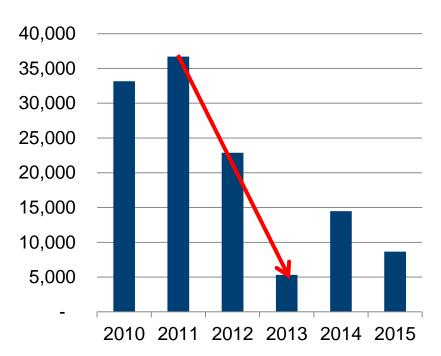
As at 11 June 2015 Source: J.P. Morgan



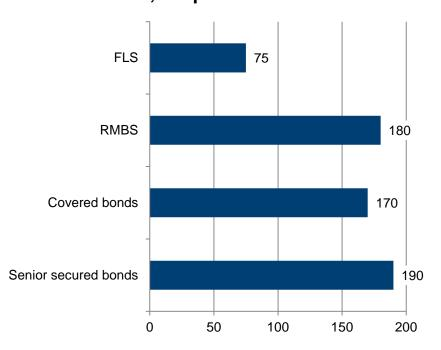
UK RMBS issuance has been brought down by FLS and is recovering since the amendment of FLS

 FLS started in 2012 and brought UK RMBS volume down. End of 2013 the FLS has been amended to exclude mortgages and include SME lending

New issue volume of placed UK RMBS, in mln. EUR



Estimated total bank's funding costs as per November 2012, in bp



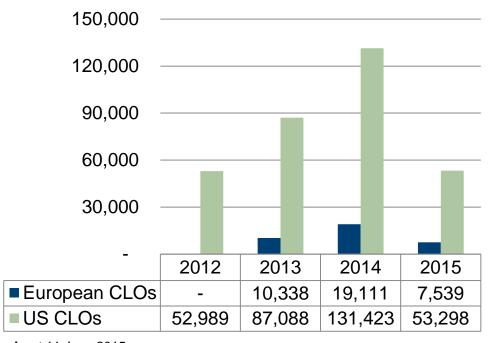
As at 11 June 2015 Source: J.P. Morgan, Bank of England



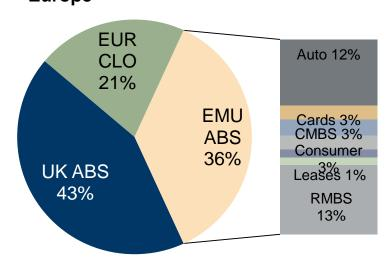
European placed issuance is largely dominated by CLOs and UK ABS

 Placed European CLO volume climbs to more than half of the overall placed EMU ABS volume while US CLO issuance is clearly outnumbering the combined European ABS and CLO market

New issue volume of placed UK RMBS, in mln. USD



Distribution of placed new issuance in Europe

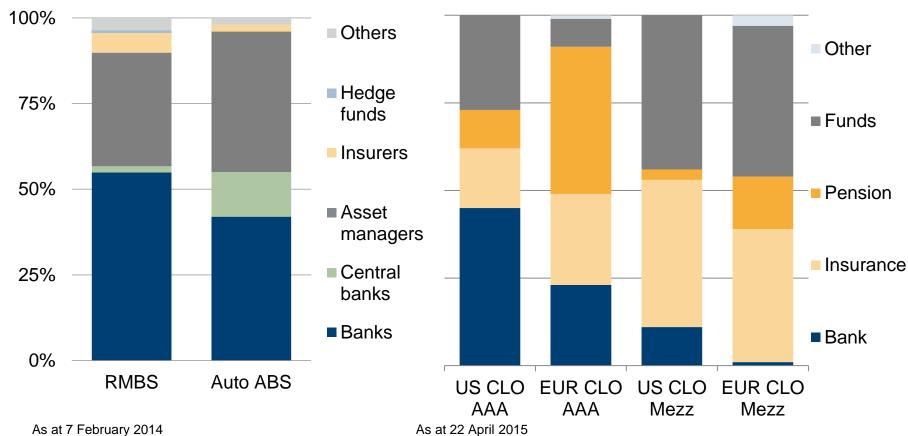


As at 11 June 2015 Source: J.P. Morgan



The investor base is balanced between active and buy and hold accounts – much healthier than before 2008

Breakdown of investors in new issues



Source: J.P. Morgan

Source: Citi.

Funds meaning Asset Managers and Hedge Funds



Disclaimer

• This advertising material is intended only for professional clients as described in section 31a, paragraph 2 of the German Securities Trading Act (WpHG). The present document has been prepared and issued by Union Investment Institutional GmbH. The document does not constitute a binding offer. Union Investment does not assume any obligation or liability for this document. The document is no substitute for the individual advice by Union Investment Institutional GmbH. Union Investment Institutional GmbH is not responsible for disadvantages that may arise directly or indirectly from the distribution of this document or its contents. For extensive product-specific information and details of the opportunities and risks presented by the respective fund, please refer to the latest sales prospectus, the Bank's terms and conditions or the annual and half-yearly reports that can be obtained free of charge from Union Investment Institutional GmbH, Weissfrauenstrasse 7, 60311 Frankfurt am Main, Germany, telephone +49 69 2567-7652. These documents constitute the sole legally binding basis for the purchase of fund units.

Origins of Data:

Despite our effort and care no liability or guarantee can be assumed for the timeliness, accuracy or completeness of the data provided. Where data has been obtained from external sources, this is explicitly stated. We consider data obtained from external or publicly available sources to be reliable. Data obtained from external sources or contained in our own calculations may be incorrect.

We assume no liability for any errors that may occur when data is passed on, recorded or entered or when calculations are made using this data.

Historical performance:

Performance data shown is historical. Past performances can not be taken as a reliable guide for future investments. The BVI method (time-weighted return) is used for these calculations. Where the gross method has been used for such calculations (adjusted for management fees and depositary fees), this is explicitly stated. Data calculated and presented using either the BVI method or the gross method does not include any front-end fees or product-specific costs (fees, commissions and other charges).

• Compliance with Global Investment Performance Standards (GIPS®) and the BVI-Rules of Conduct:

Union Investment claims of compliance with GIPS® has undergone the verification process and has been verified by an independent third-party "verifier". The Composite-Performance calculation and presentation comply with the GIPS® guidelines. The composite allocation of individual funds, or all Composites complying with GIPS® are available upon request. Union Investment Institutional GmbH has committed to comply with BVI's code of conduct. In consequence, Union Investment Institutional GmbH employs the code's standards for performance illustrations. Cases of deviation will be individually indicated.

• Future assessment:

Any opinion expressed in this document (including estimates and forecasts) is solely for information purposes and does not constitute an individual offer or a guarantee for future performance. Any opinion contained herein was given at the date of publication and may be subject to change without notice.

Use of Union Investment's country ratings:

The country ratings devised by Union Investment are merely the outcome of its assessment of the creditworthiness of sovereign issuers for internal purposes, and they are intended to be used purely as quality appraisals of a certain selection of sovereign issuers. The ratings represent Union Investment Institutional GmbH's own assessment and do not constitute a recommendation to take a particular course of action.

